Deck Plans • CARNIVAL SENSATION®

ACCOMMODATIONS SYMBOL LEGEND

- ★ 2 Twin Beds (convert to King) and Single Sofa Bed
- 2 Twin Beds (convert to King) and 1 Upper Pullman ◊ 2 Twin Beds (convert to King), 1 Lower Pullman, and 1 Upper Pullman
- : 2 Twin Beds (convert to King) and 2 Upper Pullmans
- † 2 Twin Beds (convert to King) and Double Sofa Bed
- ◆ Stateroom with 2 Porthole Windows

- Connecting staterooms (ideal for families and groups of friends)
 All accommodations are non-smoking.
- * Twin beds do not convert to a King Bed.
- Unisex Wheelchair Accessible Restroom
- 8A 8B 8C 8D Balcony Staterooms: Beds do not convert to King when both Upper Pullmans in use

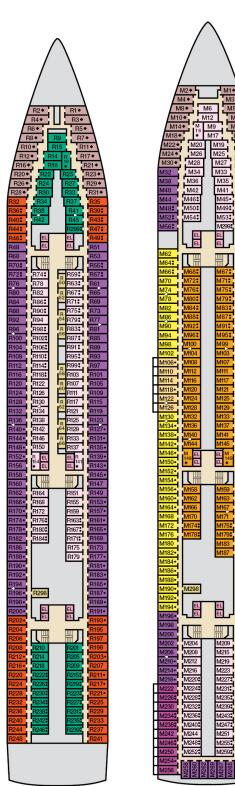


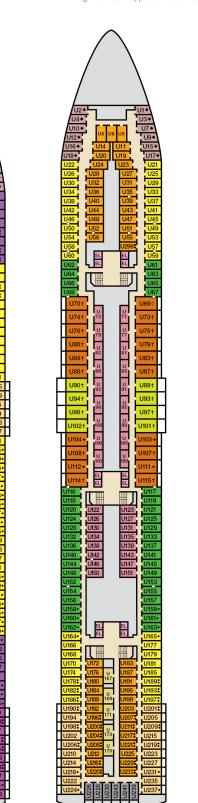
CATEGORIES

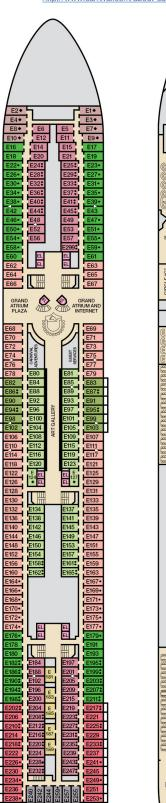
- 1A Interior Upper/Lower
- PT Porthole
- 4A 4B 4C 4D 4E 4I Interior
- 6A 6B 6C 6D 6E Ocean View 8A 8B 8C 8D Balcony
- 8M Aft-View Extended Balcony **OB** Junior Suite (obstructed views)
- Junior Suite Grand Suite
- EXTENDED Balcony Grand Suite

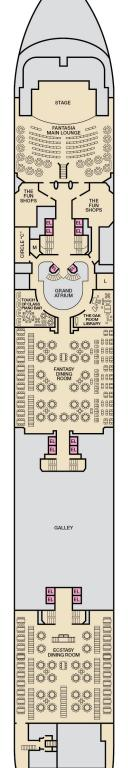


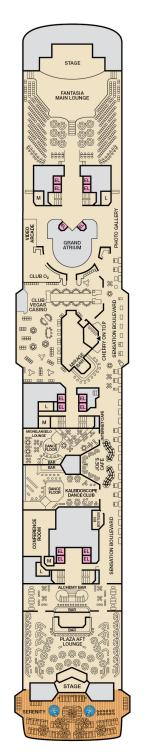
Gross Tonnage: 70,367 Length: 855 Feet Beam: 103 Feet Cruising Speed: 21 Knots Guest Capacity: 2,052 (Double Occupancy)
Total Staff: 920 Registry: The Bahamas

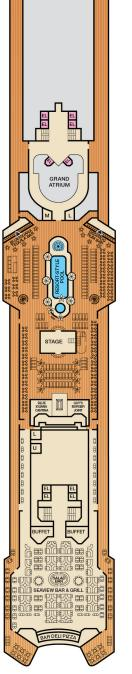


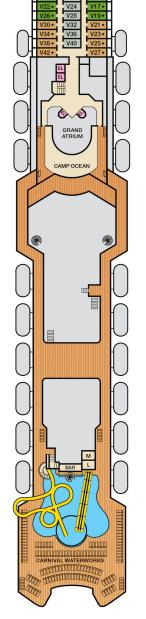




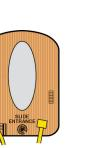




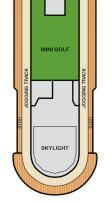








Aft Sports • Deck 12



Sun • Deck 14



CARNIVAL SENSATION

Riviera • Deck 4 Main • Deck 5



Empress • Deck 7

Atlantic • Deck 8

Promenade • Deck 9

Lido • Deck 10

Verandah • Deck 11

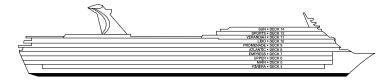
- **ACCOMMODATIONS SYMBOL LEGEND** ★ 2 Twin Beds (convert to King) and Single Sofa Bed
- 2 Twin Beds (convert to King) and 1 Upper Pullman
- 2 Twin Beds (convert to King), 1 Lower Pullman, and 1 Upper Pullman
- 2 Twin Beds (convert to King) and 2 Upper Pullmans
- † 2 Twin Beds (convert to King) and Double Sofa Bed
- ◆ Stateroom with 2 Porthole Windows

- Connecting staterooms (ideal for families and groups of friends)
- * Twin beds do not convert to a King Bed U Unisex Wheelchair Accessible Restroom
- All accommodations are non-smoking.

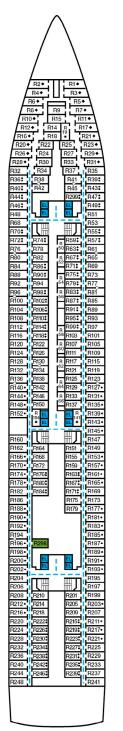
- --- Accessible Routes including Ramps
- Restrooms, Elevators, Lifts and other Accessible Areas
- Fully Accessible Staterooms (FAC)
- Fully Accessible Staterooms Single Side Approach (FAC-SSA)
- Ambulatory Accessible Staterooms (AAC)

DECK PLANS

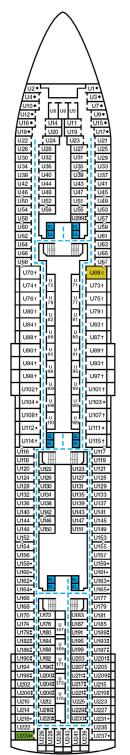
Please contact Guest Access Services for specific ship accessibility features. You may also visit http://www.carnival.com/about-carnival/special-needs.aspx

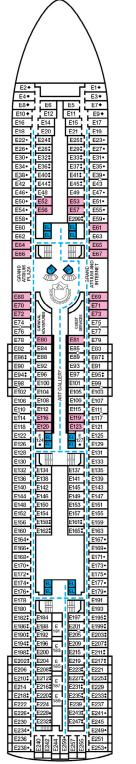


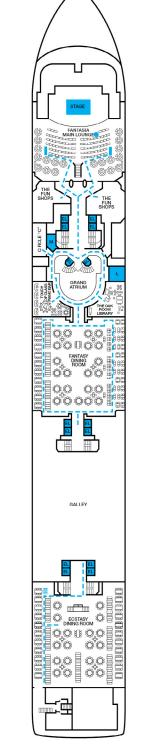
Gross Tonnage: 70,367 Length: 855 Feet Beam: 103 Feet Cruising Speed: 21 Knots Guest Capacity: 2,052 (Double Occupancy) Total Staff: 920 Registry: The Bahamas

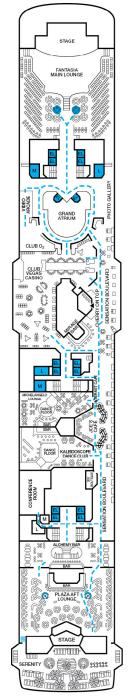


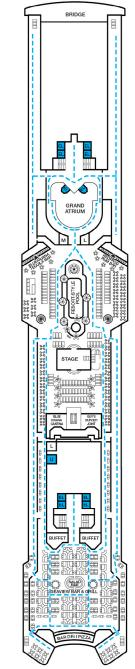


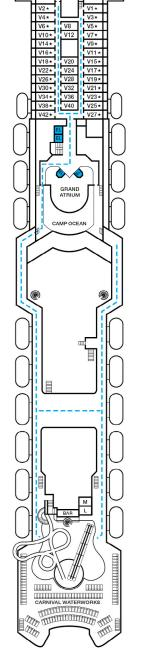


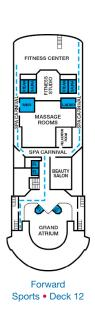


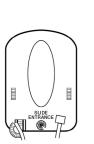














CARNIVAL SENSATION

DECK

PLAN Qo

ACCOMMODATIONS

Riviera • Deck 4



Main • Deck 5

Upper • Deck 6

Empress • Deck 7

Atlantic • Deck 8

Promenade • Deck 9

Lido • Deck 10

Verandah • Deck 11

Aft Sports • Deck 12

Sun • Deck 14